

# **Child on Child Abuse Policy**

### Including sexual violence and sexual harassment between children

This policy has been reviewed; to the best of our knowledge, we do not feel it impacts negatively on any specific group or individual within our school community.

- 1. Context and definition
- 2. Responsibility
- 3. Purpose of the policy
- 4. Framework and legislation
- 5. Abuse and harmful behaviour
- 6. Types of abuse
- 6.1. Physical abuse
- 6.2. Sexual violence and sexual harassment
- 6.3. Bullying
- 6.4. Online Bullying
- 6.5. Sexting
- 6.6. Initiation/hazing
- 6.7. Prejudiced behaviour
- 6.8. Teenage relationship abuse
- 7. Expected staff action
- 8. Recognising child abuse
- 9. Points to consider
- 10. Next steps
- 11. Preventative strategies
- 12. Where to go to for further information

### 1. Context and Definition

It is essential that **all our staff** understand the importance of challenging inappropriate behaviours between children, many of which are listed below, that are actually abusive in nature. Downplaying certain behaviours, for example, dismissing sexual harassment as "just banter", "just having a laugh", "part of growing up", or "boys being boys", can lead to a culture of unacceptable behaviours, an unsafe environment for children and in worst case scenarios a culture that normalises abuse leadingto children accepting it as normal and not coming forward to report it. (KCSIE)

North Duffield School staff who work with children are advised to maintain an attitude of **'it will be happening here'** where safeguarding is concerned. When concerned about the welfare of a child, staff should always act in the **best** interests of the child.

## Child abuse is behaviour by an individual or group intending to physically, sexually or emotionally hurt others.

All staff should recognise that children are capable of abusing other children. All staff should be aware

of safeguarding issues from child abuse, including:

Bullying (including cyberbullying, prejudice-based and discriminatory Bullying)

o abuse in intimate personal relationships between children (also known as teenage relationship abuse)

o physical abuse which can include hitting, kicking, shaking, biting, hair pulling, or otherwise causing physical harm

o sexual violence and sexual harassment. Part five of this guidance sets out how schools and colleges should respond to reports of sexual violence and sexual harassment

o consensual and non-consensual sharing of nude and semi-nude images and/or videos (also known as sexting or youth produced sexual imagery): the policy should include the school or college's approach to it. The department provides Searching Screening and Confiscation Advice for schools. The UKCIS Education Group has published Sharing nudes and semi-nudes: advice for education settings working with children and young people which outlines how to respond to an incident of nude and/or semi-nude images and/or videos being shared

o causing someone to engage in sexual activity without consent, such as forcing someone to strip, touch themselves sexually, or engage in sexual activity with a third party

o upskirting (which is a criminal offence), which typically involves taking a picture under a person's clothing without their permission, with the intention of viewing their genitals or buttocks to obtain sexual gratification or cause the victim humiliation, distress, or alarm, and o initiation/hazing type violence and rituals.

Children or young people who harm others may have additional or complex needs, e.g.:

- A significant disruption in their own lives
- Exposure to domestic abuse or witnessing or suffering abuse
- Educational under-achievement
- Involved in crime

Stopping violence and ensuring immediate physical safety is the first priority of any education setting, but emotional Bullying can sometimes be more damaging than physical. School staff, alongside their Designated Safeguarding Lead and/or Deputy, have to make their own judgements about each specific case and should use this policy guidance to help.

#### 2. Responsibility

Keeping Children Safe in Education (KCSIE), 2022 states that

'Governing bodies and proprietors have a strategic leadership responsibility for their school's or college's safeguarding arrangements and must ensure that they comply with their duties under

legislation. They must have regard to this guidance, ensuring policies, procedures and training in their schools or colleges are effective and comply with the law at all times."

Child on Child abuse is referenced in the Safeguarding and Child Protection Policy. The sensitive nature and specific issues involved with child on child necessitate separate policy guidance.

At North Duffield Community Primary School, we continue to ensure that any form of abuse or harmful behaviour is dealt with immediately and consistently to reduce the extent of harm to the young person, with full consideration to the impact on that individual child's emotional and mental health and well-being.

#### 3. Purpose of Policy

The purpose of this policy is to explore some forms of child on child abuse. The policy also includes a planned and supportive response to the issues.

At North Duffield Community Primary School, we have the following policies in place that should be read inconjunction with this policy:

- 3.1 Anti-Bullying Policy
- 3.2 Child Protection Policy
- 3.3 Managing Allegations / Whistleblowing Policy
- 3.4 Behaviour Policy
- 3.5 Health & Safety Policy
- 3.6 Online Safety Policy

#### 4. Framework and Legislation

This policy is supported by the key principles of the Children's Act 1989, that the child's welfare is paramount. Another key document is Working Together, 2018, highlighting that every assessment of a child *'must be informed by the views of the child'*. (Working Together, 2018:21) This is echoed by Keeping Children Safe in Education, through ensuring procedures are in place in schools and settings to hear the voice of the child.

#### 5 Abuse and harmful behaviour

It is necessary to consider

- what abuse is and what it looks like
- how it can be managed
- what appropriate support and intervention can be put in place to meet the needs of the

individual

• what preventative strategies may be put in place to reduce further risk of harm.

Abuse is abuse and should never be tolerated or passed off as 'banter' or 'part of growing up'. It is important to consider the forms abuse may take and the subsequent actions required.

- Children are vulnerable to abuse by other children. Such abuse should be taken as seriously as abuse by adults and should be subject to the same child protection procedures.
- Children can abuse other children. This can include (but is not limited to): abuse within intimate partner relationships; bullying (including cyberbullying); sexual violence and sexual harassment; physical abuse such as hitting, kicking, shaking, biting, hair pulling, or otherwise causing physical harm; sexting and initiation/hazing type violence and rituals.
- Staff should not dismiss abusive behaviour as normal between young people and shouldnot develop high thresholds before taking action.

- Staff should be aware of the potential uses of information technology for Bullying and abusive behaviour between young people.
- Staff should be aware of the added vulnerability of children and young people who havebeen the victims of violent crime (for example, mugging), including the risk that they mayrespond to this by abusing younger or weaker children.
- Staff should be aware that as a consequence of child on child abuse, children are at significant risk of resorting to self harm as their self-esteem and confidence deteriorate.

The alleged perpetrator is likely to have considerable unmet needs as well as posing a significant risk of harm to other children. Evidence suggests that such children may have suffered considerable disruption in their lives, may have witnessed or been subjected to physical or sexualabuse, may have problems in their educational development and may have committed other offences. They may therefore be suffering, or be at risk of suffering, significant harm and be in need of protection. Any long-term plan to reduce the risk posed by the alleged perpetrator must address their needs.

#### 6. Types of abuse

There are many forms of abuse that may occur between children and this list is not exhaustive. Each form of abuse or prejudiced behaviour is described in detail, followed by advice and support on actions to be taken.

#### 6.1 Physical abuse

This may include hitting, kicking, nipping/pinching, shaking, biting, hair pulling, or otherwise causing physical harm to another person. There may be many reasons why a child harms another and it is important to understand why a young person has engaged in such behaviour, including accidentally, before considering the action or punishment to be undertaken.

#### 6.2 Sexual violence and sexual harassment

This must always be referred immediately to the Designated Safeguarding Lead

The DSL will follow the DfE Guidance: Sexual violence and sexual harassment between children in schools and colleges is now part of Keeping Children Safe in Education 2022.

Sexual violence and sexual harassment can occur between two children of any age and sex. It can also occur through a group of children sexually assaulting or sexually harassing a single child or group of children.

Sexually harmful behaviour from young people is not always contrived or with the intent to harm others. There may be many reasons why a young person engages in sexually harmful behaviour and it may be just as distressing to the young person who instigates it asto the young person it is intended towards. Sexually harmful behaviour may include

- inappropriate sexual language
- inappropriate role play
- sexual touching
- sexual assault/abuse.

Staff should be aware of the importance of:

- making clear that sexual violence and sexual harassment is not acceptable, will never be tolerated and is not an inevitable part of growing up
- not tolerating or dismissing sexual violence or sexual harassment as "banter", "part of growing up", "just having a laugh" or "boys being boys"; and
- challenging behaviours (potentially criminal in nature), such as grabbing bottoms, breasts and genitalia, flicking bras and lifting up skirts. Dismissing or tolerating such behaviours risks normalising them
- **Upskirting:** where someone takes a picture under a person's clothing (not necessarily a skirt) without permission and or knowledge, with the intention of viewing their genitals or buttocks (with or without underwear) to obtain sexual gratification, or cause the victim humiliation, distress or alarm. It is a criminal offence. Anyone of any gender, can be a victim.

#### Child on Child Abuse 6.3 Bullying

Bullying is unwanted, aggressive behaviour among school aged children that involves a real or perceived power imbalance. The behaviour is repeated, or has the potential to be repeated, over time. Both young people who are bullied and who bully others may have serious, lasting problems.

In order to be considered Bullying, the behaviour must be aggressive and include:

- An Imbalance of Power: Young people who bully use their power—such as physical strength, access to embarrassing information, or popularity—to control or harm others. Power imbalances can change over time and in different situations, even if they involve the same people.
- Repetition: Bullying behaviours happen more than once or have the potential to happen more than once.

Bullying includes actions such as making threats, spreading rumours, attacking someone physically or verbally or for a particular reason e.g., size, hair colour, gender, sexual orientation, and excluding someone from a group on purpose.

#### 6.4 Online Bullying

Online Bullying is the use of technology (social networking, messaging, text messages, email, chat rooms etc.) to harass, threaten or intimidate someone for thesame reasons as stated above.

Online Bullying can take many forms

- Abusive or threatening texts, emails or messages
- Posting abusive comments on social media sites
- Sharing humiliating videos or photos of someone else
- Stealing someone's online identity
- Spreading rumours online
- Trolling sending someone menacing or upsetting messages through social networks, chatrooms or games
- Developing hate sites about another person
- Prank calls or messages
- Group bullying or exclusion online
- Anonymous messaging
- Encouraging a young person to self-harm
- Pressuring children to send sexual messages or engaging in sexual conversations

#### 6.5 Sexting / Sharing nude or indecent imagery

The term 'sexting' relates to the sending of indecent images, videos and/or written messages with sexually explicit content; these are created and sent electronically. They are often 'shared' via social networking sites and instant messaging services.

**Upskirting:** typically involves taking a picture under a person's clothing without them knowing, with the intention of viewing their genitals or buttocks to obtain sexual gratification or cause the victim humiliation, distress or alarm. It is a criminal offence. Anyone of any gender can be a victim.

This must always be referred immediately to the Designated Safeguarding Lead DSL will follow the

UKCIS: Sexting in schools and colleges 2016 guidance.

https://www.gov.uk/government/uploads/system/uploads/attachment\_data/file/551575/6.243 9\_KG\_NCA\_Sexting\_in\_Schools\_WEB1\_.PDF

#### 6.6 Initiation/Hazing

Hazing is a form of initiation ceremony which is used to induct newcomers into an organisation such as a private school, sports team etc. There are a number of different forms, from relatively mild rituals to severe and sometimes violent ceremonies. The ceremony welcomes newcomers by subjecting them to a series of trials which promote a bond between them. After the hazing is over, the newcomers also have something in common with older members of the organisation because they all experienced it as partof a rite of passage. Many rituals involve humiliation, embarrassment, abuse, and harassment.

#### 6.7 Prejudiced Behaviour

The term prejudice-related bullying refers to a range of hurtful behaviour, physical or emotional or both, which causes someone to feel powerless, worthless, excluded or marginalised, and which is connected with prejudices around belonging, identity and equality in wider society – for example disabilities and special educational needs, ethnic, cultural and religious backgrounds, gender, home life, (for example in relation to issues ofcare, parental occupation, poverty and social class) and sexual identity.

#### 6.8 Teenage relationship abuse

Teenage relationship abuse is a pattern of actual or threatened acts of physical, sexual, and/or emotional abuse perpetrated by an adolescent (between the ages of 13 and 18) against a current or former partner. Abuse may include insults, coercion, social sabotage, sexual harassment, threats and/or acts of physical or sexual abuse. The abusive teen uses this pattern of violent and coercive behaviour, in a heterosexual or same gender relationship, in order to gain power and maintain control over the partner. This abuse may be child sexual exploitation.

#### 7. Expected staff action

Staff should consider the seriousness of the case and make a quick decision on whether to inform the Designated Safeguarding Lead immediately before taking any further in-school actions.

#### 8. Recognising child abuse

An assessment of an incident between children should be completed and consider:

- 1. Chronological and developmental ages of everyone involved
- 2. Differences in their power or authority in relation to age, race, gender, physical, emotional orintellectual vulnerability
- 3. All alleged physical and verbal aspects of the behaviour and incident
- 4. Whether the behaviour involved inappropriate sexual knowledge or motivation
- 5. What was the degree of physical aggression, intimidation, threatening behaviour or bribery
- 6. The effect on the victim
- 7. Any attempt to ensure the behaviour and incident is kept a secret
- 8. The child or young person's motivation or reason for the behaviour, if they admit that it occurred, whether this was a one-off incident or longer in duration

It is important to deal with a situation of child abuse immediately and sensitively. It is necessary to gather the information as soon as possible to get the true facts. It is equally important to deal with it sensitively and think about the language used and the impact of that language on both the children and the parents when they become involved. Avoid language that may create a 'blame' culture and leave a child labelled.

Staff will talk to the children in a calm and consistent manner. Staff will not be prejudiced, judgmental, dismissive or irresponsible in dealing with such sensitive matters.

#### 8.1 Taking Action

- Always take complaints seriously
- Gain a statement of facts from the pupil(s)
- Assess needs of the victim and alleged perpetrator
- Consider referral to Police or Social Care
- Contribute to multi-agency assessments
- Convene a risk management meeting
- Record all incidents and all action taken

#### 8.2 Recording sexualised behaviour

- Be clear, explicit and non-avoidant, and avoid vague statements or euphemisms
- Record as soon as possible, as you can quickly forget or confuse detail
- Follow the prompts on your safeguarding and child protection recording form
- Use proper names for body parts but record exactly any language or vocabulary usedby the child. Use the child's exact words in quotation marks.
- Note where and when the incident happened and whether anyone else was around.

#### 8.3 Gather the Facts

Speak to all the young people involved separately, gain a statement of facts from them and use **consistent language** and **open questions** for each account. Ask the young people to tell you what happened. Use open questions, 'where, when, why, who'. (What happened? Who observed the incident? What was seen? What was heard? Did anyone intervene?). Do not interrogate or ask leading questions.

#### 8.4 Consider the Intent

Has this been a deliberate or contrived situation for a young person to be able to harmanother?

#### 8.5 Decide on your next course of action

If you believe any young person to be at risk of significant harm, you must report to the Designated Safeguarding Lead immediately; they will follow the school's Safeguarding andChild Protection Policy.

If MASH and the police intend to pursue this further, they may ask to interview the young people in school or they may ask for parents to come to school to be spoken to. It is important to be prepared for every situation and the potential time it may take.

#### Child on Child Abuse 8.6 Informing parents/carers

The best way to inform parents/carers is face to face. Although this may be time consuming, the nature of the incident and the type of harm/abuse a young person may besuffering can cause fear and anxiety to parents/carers whether their child is the child whowas harmed or who harmed another.

In all circumstances where the risk of harm to the child is evident then the school should encourage the young person to share the information with their parent/carer (they may be scared to tell parents/carers that they are being harmed in any way).

#### 9. Points to consider

#### 9.1 What is the age of the children involved?

How old are the young people involved in the incident and is there any age difference between those involved? In relation to sexual exploration, children under the age of 5, in particular, 1-4 year olds who are learning toileting skills may show a particular interest in exploration at around this stage. This, however, should not be overlooked.

#### 9.2 Where did the incident or incidents take place?

Was the incident in an open, visible place to others? If so, was it observed? If not, is more supervision required within this particular area?

#### 9.3 What was the explanation by all children involved of what occurred?

Can each of the young people give the same explanation of the incident and also what is the effect on the young people involved? Is the incident seen to be bullying for example, in which case regular and repetitive? Is the version of one young person different from another and why?

#### 9.4 What is each of the children's own understanding of what occurred?

Do the young people know/understand what they are doing? E.g., do they have knowledge of body parts, of privacy and that it is inappropriate to touch? Is the young person's explanation in relation to something they may have heard or been learning about that has prompted the behaviour? Is the behaviour deliberate and contrived? Does the young person have an understanding of the impact of their behaviour on the other person?

#### 9.5 Repetition

Has the behaviour been repeated to an individual on more than one occasion? In the same way it must be considered has the behaviour persisted to an individual after the issue has already been discussed or dealt with and appropriately resolved?

#### 10. Next Steps

Once the outcome of the incident(s) has been established, it is necessary to ensure future incidents of abuse do not occur again and consider the support and intervention required for those involved

#### 10.1 For the young person who has been harmed

What support they require depends on the individual young person. It may be that they wish to seek counselling or one to one support via a mentor. It may also be that they feel able to deal with the incident(s) on their own or with support of family and friends; in which case it is necessary that this young person continues to be monitored and offered support should they require it in the future. If the incidents are of a bullying nature, the young person may need support in improving child groups/relationships with other young people, or some restorative justice work with all those involved

may be required.

Other interventions that could be considered may target a whole class or year group, for example, a speaker on online Bullying, relationship abuse etc.

#### **10.2** For the young person who has displayed harmful behaviour

It is important to find out why the young person has behaved in such a way. It may be that the young person is experiencing their own difficulties and may even have been harmed themselves in a similar way. In such cases, support such as one to one mentoring or counselling may also be necessary.

Particular support from identified services may be necessary through an early help referral and the young person may require additional support from family members.

Once the support required to meet the individual needs of the young person has been met, it is important that the young person receives a consequence for their behaviour. This may be in the form of restorative justice e.g., making amends with the young person they have targeted if this has been some form of Bullying. In the cases of sexually harmful behaviour, it may be a requirement for the young person to engage in one to one work with a particularservice or agency (if a crime has been committed, this may be through the police or youth offending service). If there is any form of criminal investigation ongoing it may be that this young person cannot be educated on site until the investigation has concluded. In which case, the young person will need to be provided with appropriate support and education elsewhere.

It may be that the behaviour that the young person has displayed may continue to pose a risk to others, in which case an individual risk assessment may be required. This should be completed via a multiagency response to ensure that the needs of the young person and the risks towards others are measured by all of those agencies involved including the young person and their parents. This may mean additional supervision of the young person or protective strategies if the young person feels at risk of engaging in further inappropriate or harmful behaviour.

The school may also choose a punishment as a consequence such as exclusion or internal exclusion/inclusion/seclusion for a period of time to allow the young person toreflect on their behaviour.

#### 10.3 After care

It is important that following the incident, the young people involved continue to feel supported and receive help even if they have stated that they are managing the incident. Sometimes the feelings of remorse, regret or unhappiness may occur at a much later stage than the incident. It is important to ensure that the young people do not engage in any further harmful behaviour either towards someone else or to themselves as a way of coping (e.g., self-harm). For this reason, regular reviews with the young people following the incident(s) are imperative.

#### 11. Preventative Strategies

Child on child abuse can and will occur on any site even with the most robust policies and support processes. It is important to develop appropriate strategies to proactively prevent child on child abuse.

This school has an open environment where young people feel safe to share information about anything that is upsetting or worrying them. There is a strong and positive PSHE/RSHE curriculum, taught through the <u>Jigsaw PSHE program</u>, that tackles such issues as prejudiced behaviour and gives children an open forum to talk things through rather than seek one on one opportunities to be harmful to one another. The school makes sure that 'support and report' signposting is available to young people.

Staff will not dismiss issues as 'banter' or 'growing up' or compare them to their own experiences of childhood. Staff will consider each issue and each individual in their ownright before taking action.

Young people are part of changing their circumstances and, through school council and pupilvoice, for example, we encourage young people to support changes and develop 'rules of acceptable behaviour'. We involve pupils in the positive ethos in the school, one where all young people understand the boundaries of behaviour before it becomes abusive.

#### https://www.nspcc.org.uk/globalassets/documents/publications/harmful-sexual-behaviourframework.pdf

#### Normal Inappropriate Problematic Abusive Violent Developmentally Single instances of Problematic and Victimising intent Physically violent inappropriate sexual sexual abuse concerning expected or outcome behaviour behaviours Socially acceptable Includes misuse Highly intrusive Socially acceptable Developmentally ofpower

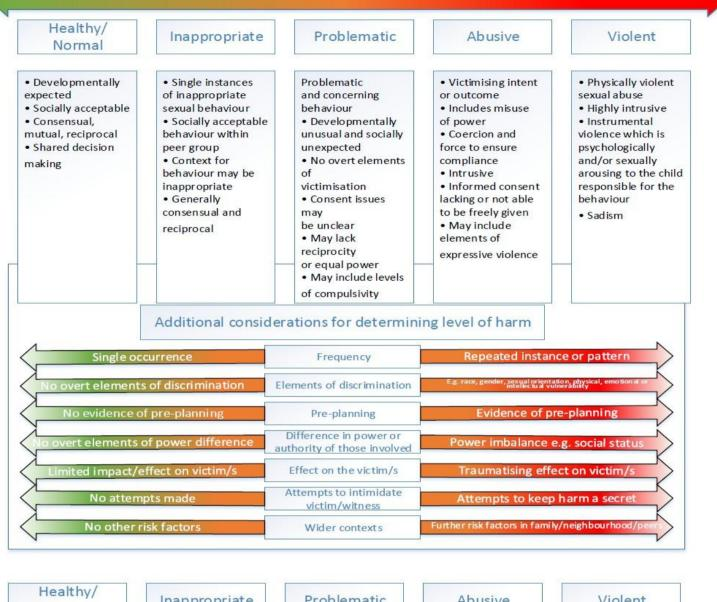
 Coercion and force to ensure victim compliance

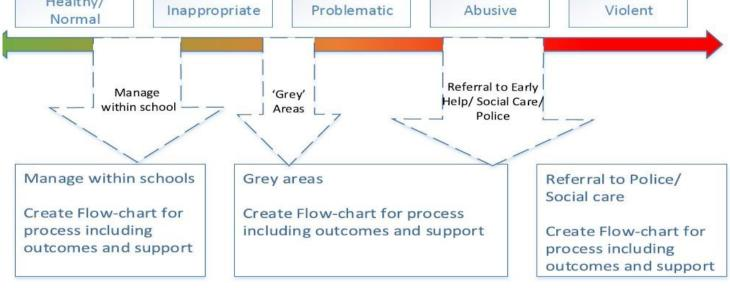
- Intrusive
- Informed consent lacking, or not able to be freely given by victim
- May include elements of expressive violence
- Instrumental violence which is physiologically and/ or sexually arousing to the perpetrator
- Sadism

- behaviour within peer group
- Context for behaviour may be inappropriate
- Generally consensual and reciprocal
- unusual and socially unexpected
- No overt elements of victimisation
- Consent issues may be unclear
- May lack reciprocity or equal power
- May include levels of compulsivity

Consensual, mutual, reciprocal

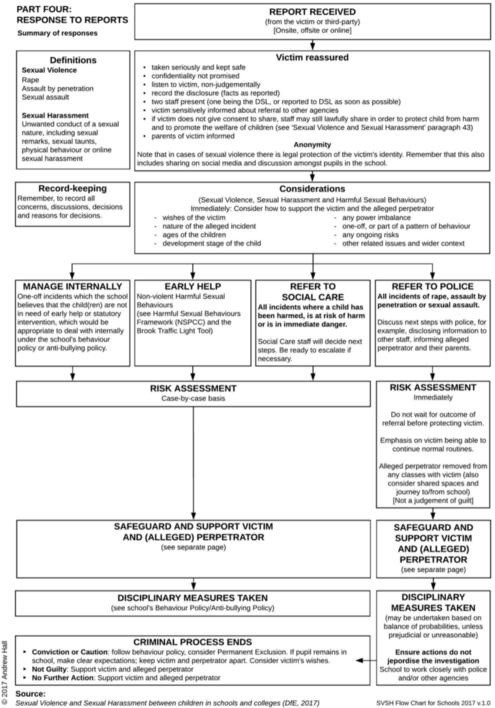
Shared decision making





191

Andrew



SVSH Flow Chart for Schools 2017 v.1.0

#### **12.** Where to go for further information

- 11.1. DfE: Statutory guidance: Working together to safeguard children, 2018 https://www.gov.uk/government/publications/working-together-to-safeguard-children--2
- 11.2. DfE: Statutory guidance: Keeping children safe in education, September 2022 https://www.gov.uk/government/publications/keeping-children-safe-in-education--2
- 11.3. DfE: Searching, screening and confiscation at school, January 2018 https://www.gov.uk/government/publications/searching-screening-and-confiscation
- 11.4. DfE: Preventing and Tackling Bullying, July 2017 https://www.gov.uk/government/publications/preventing-and-tackling-bullying
- 11.5. DfE: Statutory guidance School exclusion, May 2020 https://www.gov.uk/government/publications/school-exclusion
- 11.6. DfE: Teaching Online Safety in Schools, June 2019 https://www.gov.uk/government/publications/teaching-online-safety-in-schools
- 11.7. DfE: Relationship Education and Relationship and Sex Education, July 2020 <u>https://www.gov.uk/government/publications/relationships-education-relationships-and-sex-education-rse-and-health-education</u>
- 11.8. DfE: Behaviour and discipline in schools, July 2020 https://www.gov.uk/government/publications/behaviour-and-discipline-in-schools
- 11.9. DfE: Mental health and behaviour in schools, November 2018 https://www.gov.uk/government/publications/mental-health-and-behaviour-in-schools--2
- 11.10. DfE: Children Missing Education, September 2016 https://www.gov.uk/government/publications/children-missing-education
- 11.11. DfE: Cyberbullying: Advice for headteachers and school staff, November 2014 <u>https://assets.publishing.service.gov.uk/government/uploads/system/uploads/attachment\_d</u> <u>ata/file/374850/Cyberbullying\_Advice\_for\_Headteachers\_and\_School\_Staff\_121114.pdf</u>
- 11.12. UKCIS: Sexting guidance for schools, 2016 <u>https://www.gov.uk/government/publications/sexting-in-schools-and-colleges</u> (An updated copy of this guidance is due autumn term 2020)
- 11.13. UKCIS: Tackling race and faith targeted bullying face to face and online. May 2017 <u>https://www.gov.uk/government/publications/tackling-race-and-faith-targeted-bullying-face-to-face-and-online-a-guide-for-schools</u>
- 11.14. UKCIS: Education for a connected world, June 2020 https://www.gov.uk/government/publications/education-for-a-connected-world

- 11.15. Brook Traffic Light Tool https://www.brook.org.uk/training/wider-professional-training/sexual-behaviours-traffic-lighttool/
- 11.16. Gov.uk: Equality Act 2010: advice for schools https://www.gov.uk/government/publications/equality-act-2010-advice-for-schools
- 11.17. NPCC- When to call the police <u>https://www.npcc.police.uk/documents/Children%20and%20Young%20people/When%20to</u> <u>%20call%20police%20guidance%20for%20schools%20and%20colleges.pdf</u>